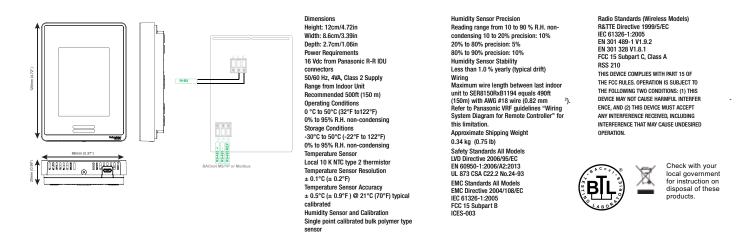
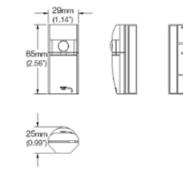
PAC/VRF Smart Connectivity controller external dimensions Room Controller SER8150 - Dimensions & Wiring & Specifications



Ceiling Motion Sensor SED-CMS-P-5045 - Dimensions & Wiring & Specifications



Wall Motion Sensor SED-WMS-P-5045 - Dimensions & Wiring & Specifications



Dimensions Color Weight

Communication Communication Range Detection Range

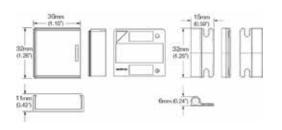
Battery Voltage Battery Cell Battery Life Ambient Temperature 65mm H x 29mm W x 25mm D (2.56in H x 1.14in W x 0.99in D) White 30g (1.06oz) with battery

ZigBee, HA1.2 Compatible Up to 40ft (12m) open field 300ft (100m) Maximum: 90 deg cone, 16.5ft (5m) Recommended: 47 deg, 16ft (5m)

3.0VDC Lithium CR2 (recommended Panasonic CR15H270) Up to 5 years -10 °C to +50 °C (+14 °F to +122 °F)



Door/Window Contact SED-WDS-P-5045 - Dimensions & Wiring & Specifications



Sensor Dimensions Magnet Dimensions Color Weight Communication

Communication Range

Battery Voltage Battery Cell Battery Life Ambient Temperature 32mm wide x 30mm high x 11mm thick (1.26in wide x 1.16in high x 0.43in thick) 15mm wide x 32mm high x 6mm thick (0.59" wide x 1.26" high x 0.24" thick) White 11g (0.38oz) with battery

ZigBee, HA1.2 Compatible Up to 40ft (12m) open field 300ft (100m)

3.0VDC Lithium CR2032 (recommended Panasonic CR2032) Up to 5 years -10 °C to +50 °C (+14 °F to +122 °F)

